2/2010

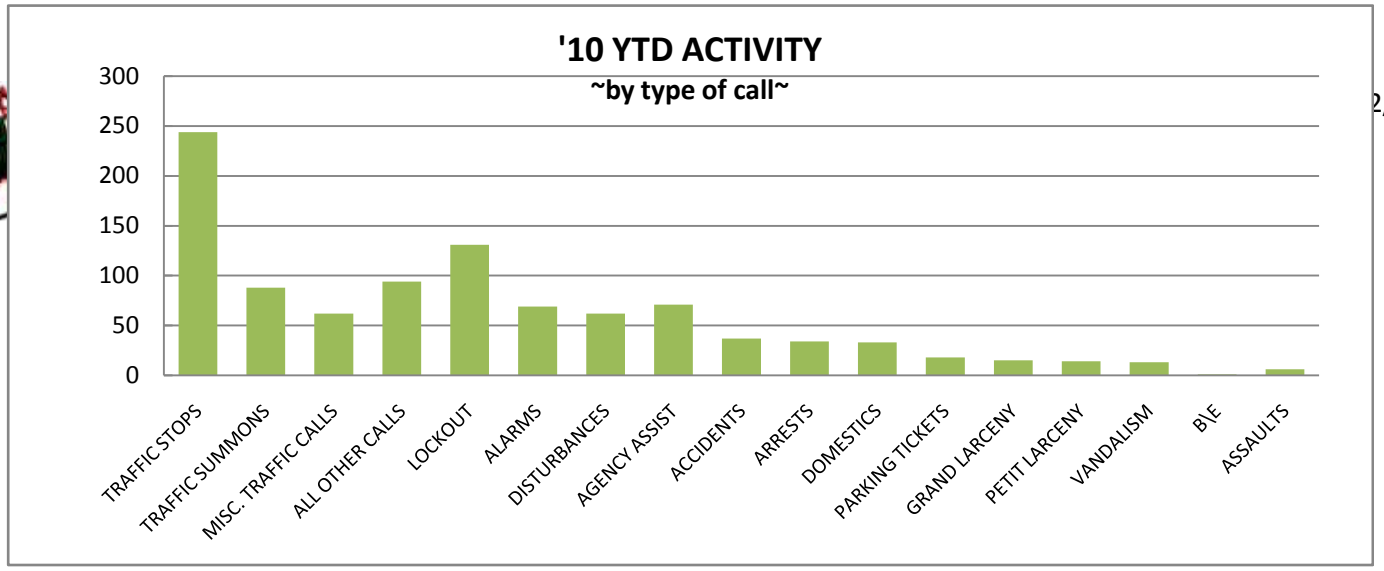
'10 YTD ACTIVITY
~by type of call~
300
250
200
150
100
50
0
TRAFFIC STOPS
TRAFFIC SUMMONS
MISC. TRAFFIC CALLS
ALL OTHER CALLS
LOCKOUT
ALARMS
DISTURBANCES
AGENCY ASSIST
ACCIDENTS
ARRESTS
DOMESTICS
PARKING TICKETS
GRAND LARCENY
PETIT LARCENY
VANDALISM
B\E
ASSAULTS

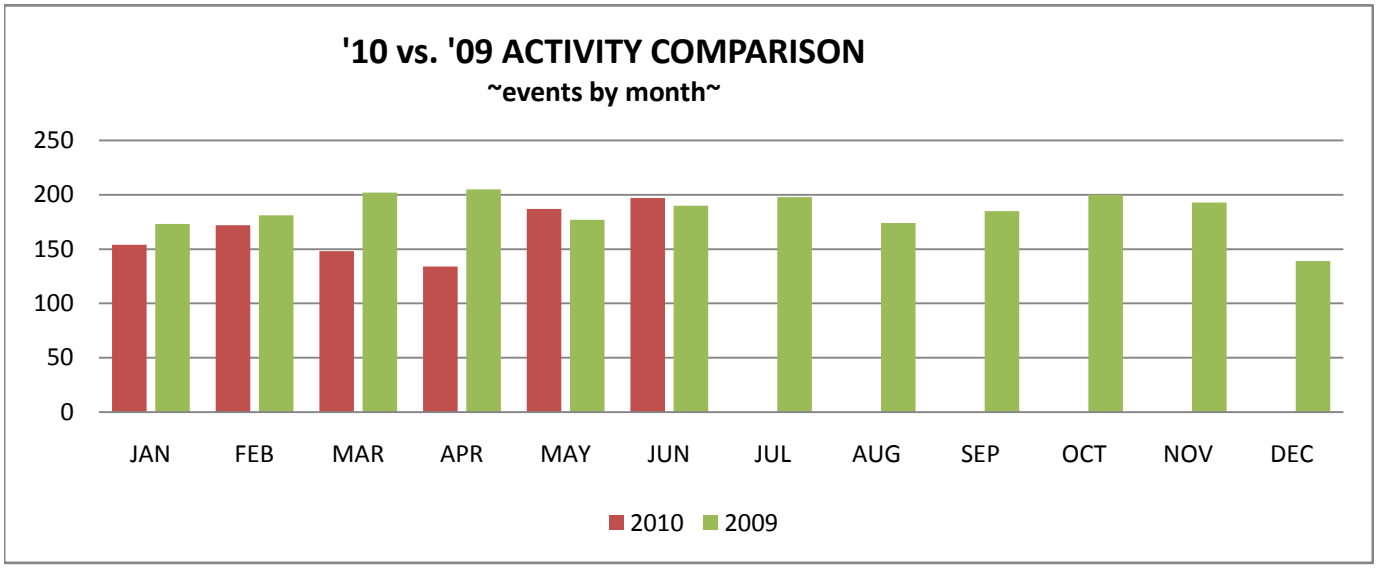
'10 vs. '09 ACTIVITY COMPARISON
~events by month~
250
200
150
100
50
0
JAN
FEB
MAR
APR
MAY
JUN
JUL
AUG
SEP
OCT
NOV
DEC
2010
2009

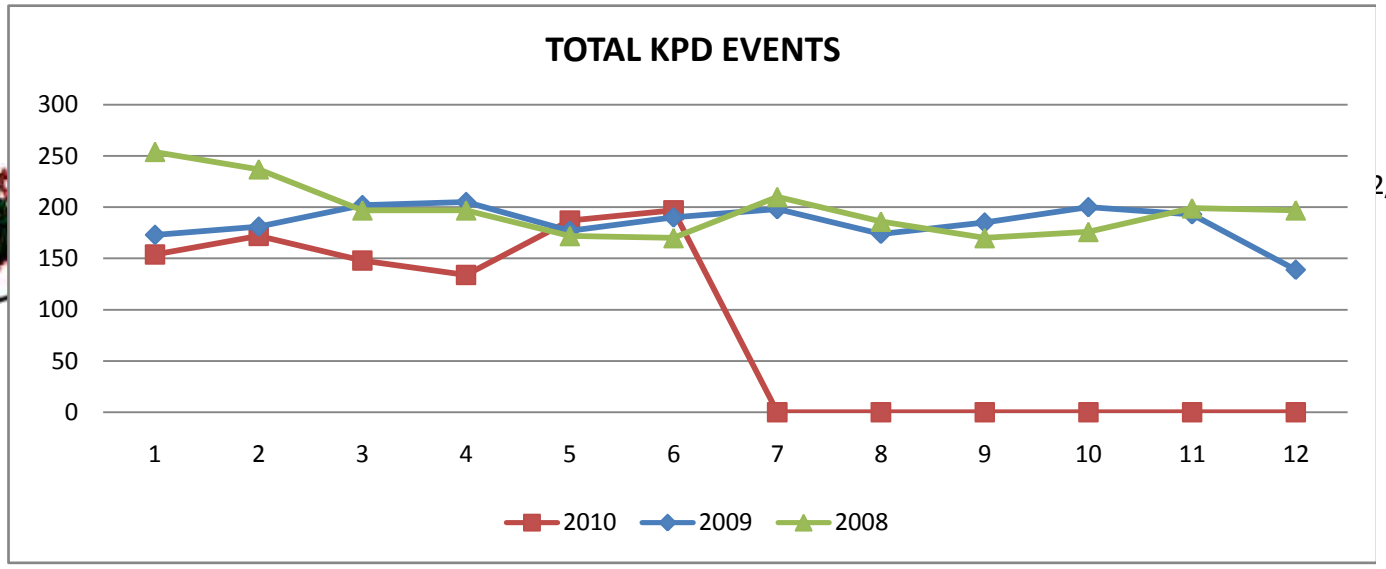

2/2010

TYPE	JAN	FEB	MAR	APR	MAY	JUN	JUL	AUG	SEP	OCT	NOV	DEC	YTD TOTAL
TRAFFIC STOPS	35	41	34	36	43	55							244
TRAFFIC SUMMONS	11	15	12	10	19	21							88
MISC. TRAFFIC CALLS	17	4	9	6	12	14							62
ALL OTHER CALLS	17	15	17	15	19	11							94
LOCKOUT	20	24	21	15	27	24							131
ALARMS	18	15	4	8	9	15							69
DISTURBANCES	7	11	12	7	15	10							62
AGENCY ASSIST	10	12	10	10	15	14							71
ACCIDENTS	5	5	4	8	10	5							37
ARRESTS	2	14	6	3	3	6							34
DOMESTICS	6	3	6	4	6	8							33
PARKING TICKETS	2	5	4	3	2	2							18
GRAND LARCENY	1	1	1	3	2	7							15
PETIT LARCENY	1	2	4	3	4	0							14
VANDALISM	2	3	2	3	1	2							13
B\E	0	0	0	0	0	1							1
ASSAULTS	0	2	2	0	0	2							6
TOTAL MONTHLY EVENTS	154	172	148	134	187	197	0	0	0	0	0	0	992